



# Sink Leonardo 40" x 20" 2B - U/M

Kitchen Sinks

Code: 1016 660

AISI 304 Stainless steel
Satin finish
Undermount
x cross bending for easy water draining



### **DETAILS**

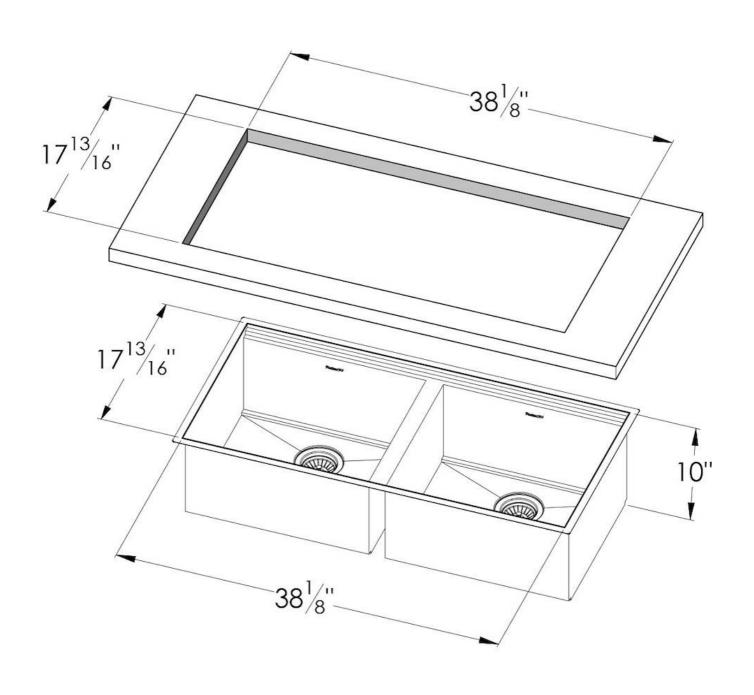
Edge/Installation Type	Undermount
Series	Leonardo
Texture	Satin
Material	AISI 304 stainless steel
Thickness	16 Gauge (1.5 mm)
Overall dimensions	39 <sup>5/8</sup> " x 19 <sup>5/16</sup> "
Bowls dimensions	2 bowls 18 <sup>3/16</sup> ° x 15 <sup>3/4</sup> °
Bowls depht	10 "



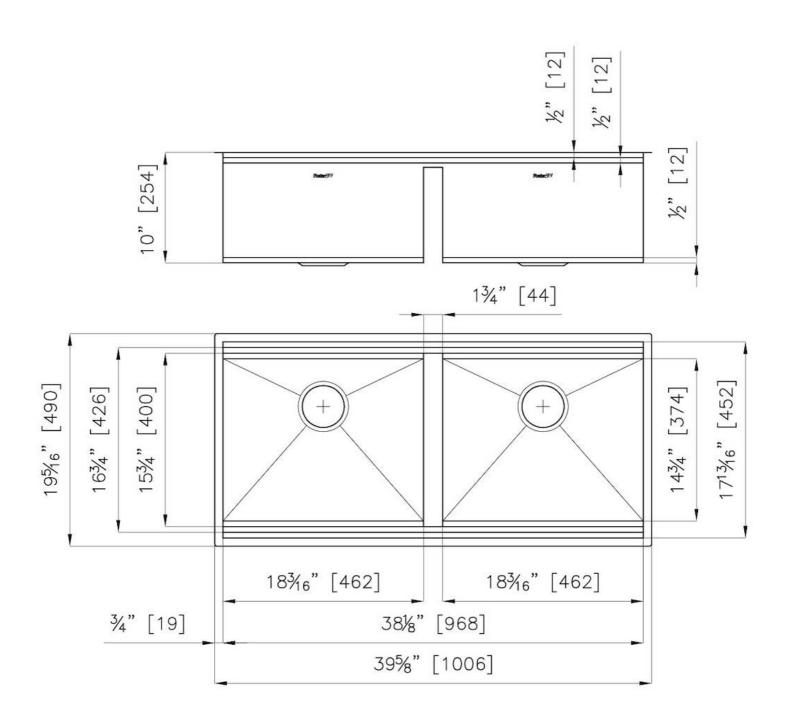
Cut out	38 <sup>1/8</sup> " x 17 <sup>13/16</sup> "
Waste fitting type	3 $^{1/2^{\prime\prime}}$ - with stainless steel basket
Bowls bottom	X cross bending for easy water draining
Underside	Protected with heavy duty undercoating
Fixing system	Undermount fixing kit (brass insert and clips)
FEATURES	
Diamond-shape bottom	The draining of water is an important feature in a sink, and it's always taken good care of in Foster products. In the bent-welded sinks, which would have a flat bottom, the proper draining is guaranteed by the elegant beveling, which helps the water flow.
High thickness	1.5 mm thick steel. A significant thickness, which guarantees the maximum sturdiness and durability.
Basket 3,5" waste fitting	The drain is equipped with a large 3.5" drain, with the practical basket cap that prevents the discharge of solid parts.
Triple recess - sliding accessories	The Foster Milano sink has an ingenious design that makes it simple to use a large set of optional accessories. On the topmost supporting step, the innovative Black grids slide, creating a large and practical surface to rinse food and crockery. The second step is meant to support and allow the sliding of a complete combination of accessories, which make some operations practical and safe: rinse, drain, slice, grate everything can be done inside the sink. The third supporting step is on the bottom of the bowl. On this step one can rest the Black grids, making it possible to rinse foodstuffs without their coming in contact with the bottom of the sink, which may be dirty.

### **TECHNICAL DATA**

## Foster ==



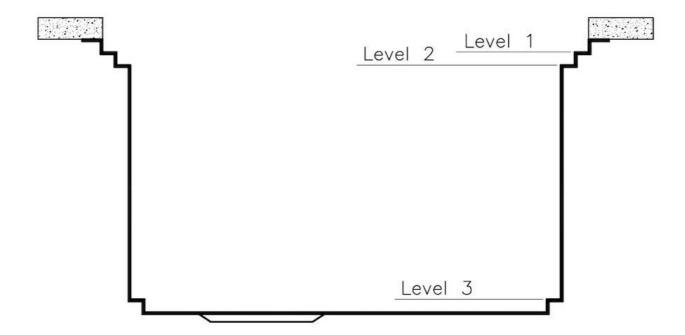
## Foster ==





## Leonardo Optional accessories

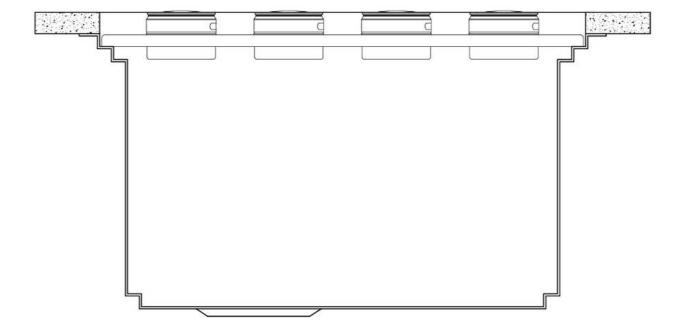
The "rails" system makes it possible to use a combination of numerous accessories. Grids, chopping boards, utensils' ranging system, bowls and containers of different dimensions can be alternated in the workspace with a simple gesture, and can easily be stacked, in order to be on hand at all times.





## Leonardo Level 1

Compatible accessories:





## Leonardo Level 2

Compatible accessories:

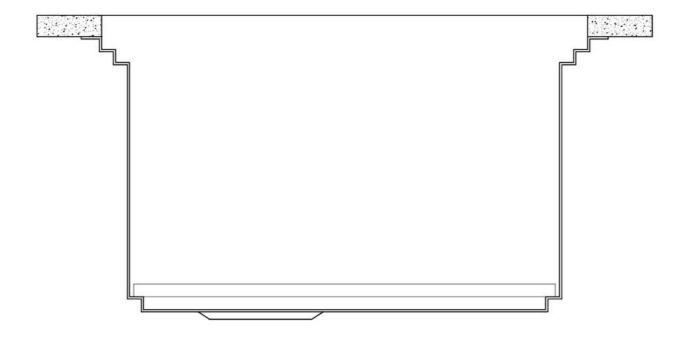
8153 100 8631 300 8644 101



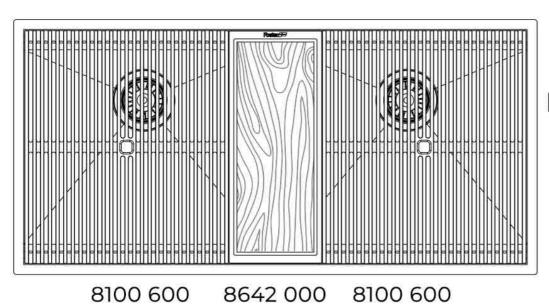


## Leonardo Level 3

Compatible accessories: 8100 600



## Foster ==

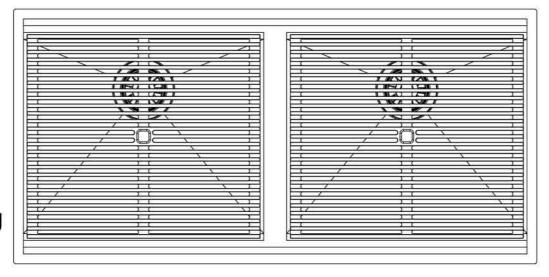


Edge positioning

8100 600

8100 600

Bottom positioning



### **GALLERY**





### **OPTIONAL ACCESSORIES**



3 Bottles-holder set



3 Bowls set



4 Spices-holder set



Black Grid



**Chopping Board** 



Chopping Board



Grating kit complete with ring support and food collection tray



Stainless Steel dishes holder



Stainless steel perforated pan



Twin Chopping Board



Waste disposer throat



White bowl



### **WARNING:**

The accessories 8159101, 8100303, 8151000 are only usable in combination with 8644101

### **RECOMMENDED PAIRINGS**



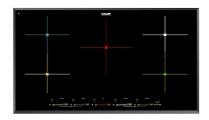




Faucet Capri

Faucet Salina

Milano Cooktop 6 burnes



Milano Induction Cooktop 5 Plate