

### Michelangelo Vintage Sink 1B – 32" x 15" – UM - 1415 680

Sinks

Code: 1415 680

AISI 304 Stainless steel Vintage finish Undermount x cross bending for easy water draining



#### DETAILS

| Series                 | Michelangelo Series                           |
|------------------------|---|
| Texture                | Satin   |
| Edge/Installation Type | Undermount                                    |
| Material               | AISI 304 stainless steel                      |
| Thickness              | 16 Gauge (1.5 mm)                             |
| Overall dimensions     | 34 <sup>21/64</sup> " x 17 <sup>44/64</sup> " |
| Bowls dimensions       | 1 bowl 30" x 15 <sup>6/8</sup> "              |
| Bowls depht            | 10 "  |

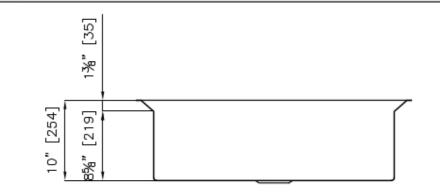
| Cut out            | See technical sheet                              |
|--------------------|--|
| Waste fitting type | 3 <sup>1/2"</sup> space – with satin steel cover |
| Bowls bottom       | X cross bending for easy water draining          |
| Underside          | Protected with heavy duty undercoating           |
| Fixing system      | Undermount fixing kit (brass insert and clips)   |

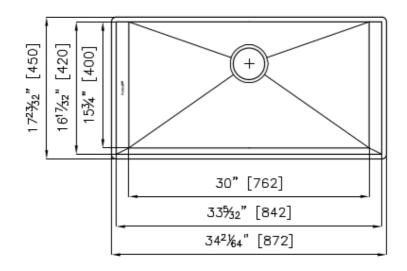
#### FEATURES

| Diamond-shape bottom       | The draining of water is an important feature in a sink, and it's always taken good care of in<br>Foster products. In the bent-welded sinks, which would have a flat bottom, the proper draining<br>is guaranteed by the elegant beveling, which helps the water flow. |
|----------------------------|--|
| High thickness             | 1.5 mm thick steel. A significant thickness, which guarantees the maximum sturdiness and durability.   |
| Inclined recess            | A deep and inclined recess houses the burners and grigs, allowing to create a single work surface. The inclination also makes it extremely easy to clean the edges.  |
| Save space system          | Drain and siphon are designed to leave as much space as possible in the under-sink area, more and more useful today for theseparate waste collection systems.  |
| Squared bowls - 0/9 radius | The square bowls of Foster have perfectly squared vertical edges, while those on the bottom have a small radius of 9 mm that facilitates cleaning operations.  |


#### **TECHNICAL DATA**








CUT OUT



#### GALLERY



#### **OPTIONAL ACCESSORIES**



Chopping board 8656 001



Grating kit complete with ring support and food collection tray 8159 101



HDPE Twin Chopping Board 8644 100



Stainless Steel dishes holder 8100 303



Stainless steel perforated pan 8151 000

#### **RECOMMENDED PAIRINGS**







Faucet Capri | Polished finish -8467 005 Faucet Salina | Polished Finish -8487 005 Milano Cooktop 4 burners inLine - 7640 900



Milano Induction Cooktop 4 Plate inLine - 7334 945